Surname

Centre Number

Candidate Number

Other Names



GCSE

4463/02

SCIENCE A/PHYSICS

PHYSICS 1 HIGHER TIER

A.M. MONDAY, 16 June 2014

1 hour

For Examiner's use only			
Question	Maximum Mark	Mark Awarded	
1.	12		
2.	12		
3.	6		
4.	9		
5.	15		
6.	6		
Total	60		

ADDITIONAL MATERIALS

In addition to this paper you may require a calculator.

INSTRUCTIONS TO CANDIDATES

Use black ink or black ball-point pen.

Write your name, centre number and candidate number in the spaces at the top of this page. Answer all questions.

Write your answers in the spaces provided in this booklet.

INFORMATION FOR CANDIDATES

The number of marks is given in brackets at the end of each question or part-question.

You are reminded of the necessity for good English and orderly presentation in your answers.

A list of equations is printed on page 2. In calculations you should show all your working.

You are reminded that assessment will take into account the quality of written communication (QWC) used in your answers to questions 2(a)(i) and 6.

Equations

density = $\frac{\text{mass}}{\text{volume}}$	$\rho = \frac{m}{V}$
power = voltage × current	P = VI
energy transfer = power × time	E = Pt
units used (kWh) = power (kW) × time (h) cost = units used × cost per unit	
% efficiency = $\frac{\text{useful energy [or power] transfer}}{\text{total energy [or power] input}} \times 100$	
wave speed = wavelength × frequency	$c = \lambda f$
speed = $\frac{\text{distance}}{\text{time}}$	

SI multipliers

Prefix	Multiplier
р	10 ⁻¹²
n	10 ⁻⁹
μ	10 ⁻⁶
m	10 ⁻³

Prefix	Multiplier
k	10 ³
М	10 ⁶
G	10 ⁹
Т	10 ¹²

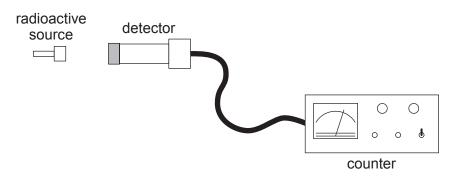
Examiner only

4463 020003

Answer all questions.

3

1. Many radioactive sources emit more than one kind of radiation. The apparatus below can be used to identify the radiations that a source gives out. Different absorbers are placed in turn between the source and detector and the reading on the counter is taken.



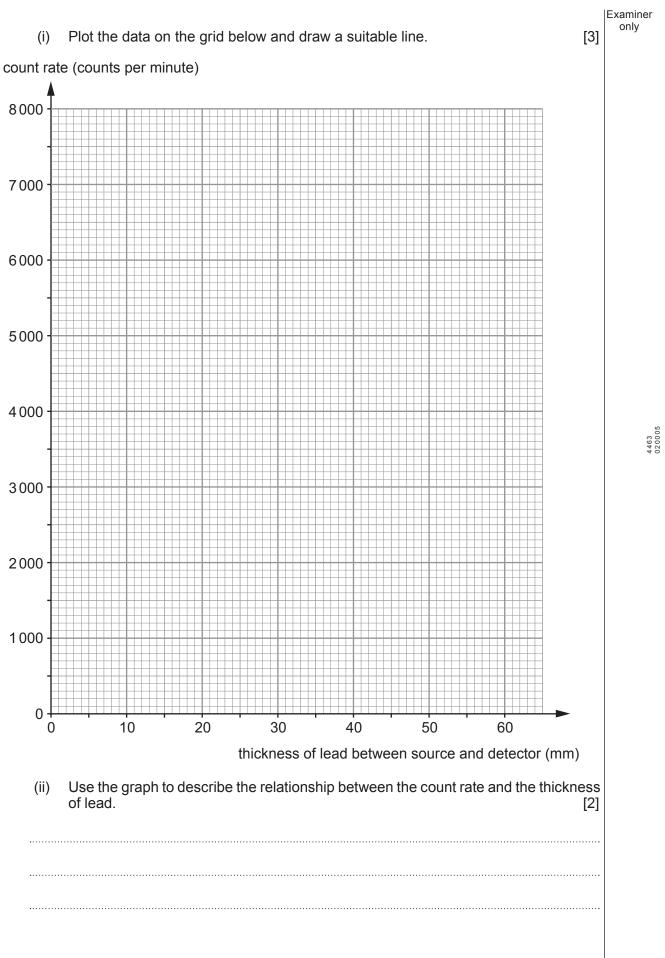
An experiment produced the following results. All figures have been corrected for background radiation.

Absorber placed between detector and source	Count rate (counts per minute)
No absorber	5000
Thin card	5000
3 mm thickness of aluminium	4000
10 mm thickness of lead	500

[1]	Name one radiation that is not given out by this source.	(i)	(a)
[1]	How much of the original radiation is absorbed by the aluminium?	(ii)	
ts per minute	count		
[1]	How much of the original count rate was produced by beta radiation?	(iii)	
ts per minute	count		

- Examiner only
- *(b)* When gamma radiation passes through lead from a different source, the counts per minute depend on the thickness of lead between the source and the counter in the way shown in the table.

Thickness of lead between source and detector (mm)	Count rate (counts per minute)
0	8000
10	4000
30	1000
40	500
50	250



Turn over.

(4463-02)

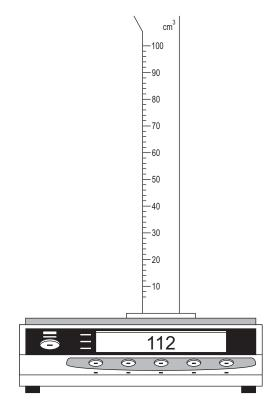
(iii)	The (I)	count rate for a 10mm thickness of lead is 4000 counts per minute. What fraction of this would be detected for a 30mm thickness of lead? [Examiner only 2]
	(11)	fraction =	1]
	State	count rate =counts per minu e how you arrived at your answer.	te 1]

BLANK PAGE

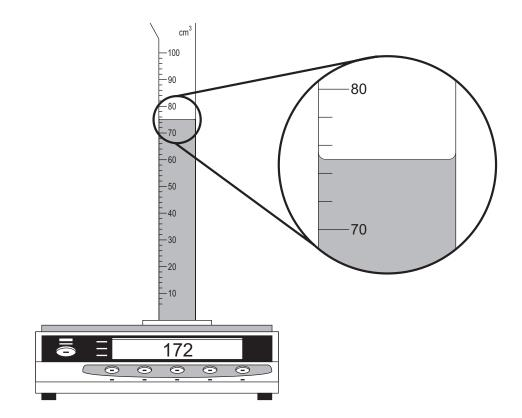
7

Turn over.

2. A pupil wants to find the density of an oil. She uses a chemical balance which measures to the nearest gram (g). She places an empty measuring cylinder on to the balance.



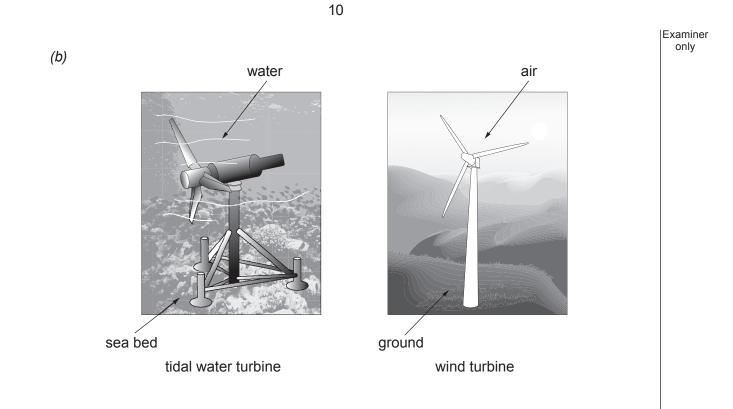
She pours some oil into the cylinder. The level of oil in the measuring cylinder is shown.



Examiner (i) Use this data to find the density of oil. • Use an equation from page 2. Show all your workings. • • Explain each stage in your calculation. [6 QWC] (ii) State two ways in which the density of the oil could be found to a greater accuracy. [2] 1. 2.

(a)

only



The table below shows differences between tidal water turbines and wind turbines.

	Tidal water turbine	Wind turbine
Speed of water or wind (m/s)	5	15
Density of water or air (kg/m ³)	1 000	1
Length of blade (m)	10	35
Area swept out by blade (m ²)	314	3850
Power output at this speed (MW)	2.9	1.5

(i)	Use information from the table opposite to answer the following questions.

(I) Calculate the difference in power output between the two types of turbine.[1]

power =

unit =

- (II) State **one** reason why water turbines have a bigger power output than wind turbines. [1]
- (ii) Other than having a larger power output, explain **one** advantage that tidal water turbines have over wind turbines. [2]

.....

12

Examiner only

- 12
- 3. An electric heater has the following label attached to it.

Serial number A3462012			
230 V	1500W		
50 Hz			

It is used for 8 hours each day for 2 weeks. The cost of the electricity used is £25.20.

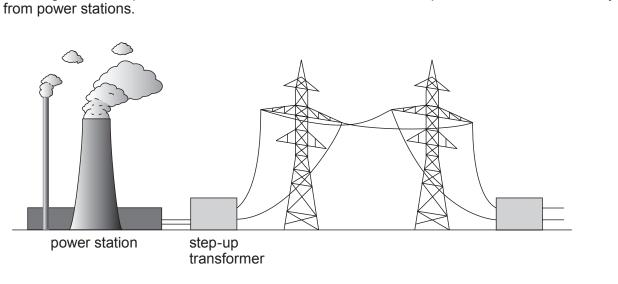
(a) Use this information and equations from page 2 to calculate the cost, in pence, of 1 unit (kWh) of electricity. [4]

cost = p

(b) Use an equation from page 2 to calculate the number of joules of electrical energy converted to heat and light in this 2 week period. [2]

energy = J

BLANK PAGE



- The power station generates 2×10^9 W of power, delivering it at a current of 4×10^4 A to (a) the step-up transformer.
 - Use an equation from page 2 to calculate the output power, given that the transformer (i) is 99% efficient. [1]

power = W

(ii) Use your answer to (i) and equations from page 2 to calculate the output current from this transformer, given that it steps up the voltage by a factor of 8. [4]

Examiner only

current = A

4.

(b)	Explain why it is necessary to use transformers in the transmission of electricity to homes along the National Grid. [4]	Examiner only
•••••		
••••••		
••••••		

The graph below shows how the velocity of galaxies moving away from the Earth (called their recession velocity) depends on their distance away from us (in light years). 5. recession velocity (km/s) 10000 9000 8000 7000 6000 5000 4000 3000 2000 1000 0 2 3 5 0 4 6 7 1 distance of galaxy from Earth (\times 10⁸ light years) Sir Edwin Hubble put forward this theory. "The recession velocity of a galaxy is directly proportional to its distance from Earth." State how the graph supports Hubble's theory. [2] (a) (i)

16

Examiner only

Examiner only (ii) The gradient (steepness) of the graph is called the "Hubble constant". Its value is given by: Hubble constant = $\frac{1}{\text{age of the Universe}}$ Explain how the gradient of this line will change in the future. [2] (b) The speed of recession of a distant galaxy is measured as 6000 km/s. Use the graph to calculate the distance of this galaxy from Earth. Give your answer in km. (A light year is equivalent to 9.5×10^{12} km.) [2] distance = km The wavelength of a particular absorption line from the distant galaxy is measured as (C) 669.4 nm. It is found to have been red shifted by 13.1 nm. Calculate the expected frequency of the same absorption line if measured in a laboratory experiment on Earth. You should use an equation from page 2 to obtain your answer. (Speed of light in vacuum, $c = 3 \times 10^8$ m/s.) [5] frequency = Hz

Examiner only

(d)	(i)	Explain how Cosmic Microwave Background Radiation (CMBR) provides evidence that supports the Big Bang Theory. [2]	or
	(ii)	Space has a temperature of about –270 °C (3K) and is filled with CMBR energy. Explain why the temperature of space will decrease as the Universe continues to expand. [Note that the energy of a wave is directly proportional to its frequency.] [2]	
	•••••		
	••••••		

In an answer to a recent exam question, a candidate wrote: "A SINGLE geostationary satellite stays in the same place and is the only way of relaying all electromagnetic waves around the world."
Explain, in detail, what is wrong with the above statement.
[6 QWC]
[6 QWC]
[6 QWC]
[6 QWC]
[7 0]
[7 0]
[7 0]
[7 0]
[7 0]
[7 0]
[7 0]
[7 0]
[7 0]
[7 0]
[7 0]
[7 0]
[7 0]
[7 0]
[7 0]
[7 0]
[7 0]
[7 0]
[7 0]
[7 0]
[7 0]
[7 0]
[7 0]
[7 0]
[7 0]
[7 0]
[7 0]
[7 0]
[7 0]
[7 0]
[7 0]
[7 0]
[7 0]
[7 0]
[7 0]
[7 0]
[7 0]
[7 0]
[7 0]
[7 0]
[7 0]
[7 0]
[7 0]
[7 0]
[7 0]
[7 0]
[7 0]
[7 0]
[7 0]
[7 0]
[7 0]
[7 0]
[7 0]
[7 0]
[7 0]
[7 0]
[7 0]
[7 0]
[7 0]
[7 0]
[7 0]
[7 0]
[7 0]
[7 0]
[7 0]
[7 0]
[7 0]
[7 0]
[7 0]
[7 0]
[7 0]
[7 0]
[7 0]
[7 0]
[7 0]
[7 0]
[7 0]
[7 0]
[7 0]
[7 0]
[7 0]
[7 0]
[7 0]
[7 0]
[7 0]
[7 0]
[7 0]
[7 0]
[7 0]
[7 0]
[7 0]
[7 0]
[7 0]
[7 0]
[7 0]
[7 0]
[7 0]
[7 0]
[7 0]
[7 0]
[7 0]
[7 0]
[7 0]
[7 0]
[7 0]
[7 0]
[7 0]
[7 0]
[7 0]
[7 0]
[7 0]
[7 0]
[7 0]
[7 0]
[7 0]
[7 0]
[7 0]
[7 0]
[7 0]
[7 0]
[7 0]
[7 0]
[7 0]
[7 0]
[7 0]
[7 0]
[7 0]
[7 0]
[7 0]
[7 0]
[7 0]
[7 0]
[7 0]
[7 0]
[7 0]
[7 0]
[7 0]
[7 0]
[7 0]
[7 0]
[7 0]
[7 0]
[7 0]
[7 0]
[7 0]
[7 0]
[7 0]
[7 0]
[7 0]
[7 0]
[7 0]
[7 0]
[7 0]
[7 0]
[7 0]
[7 0]
[7 0]
[7 0]
[7 0]
[7 0]
[7 0]
[7 0]
[7 0]
[7 0]
[7 0]
[7 0]
[7 0]
[7 0]
[7 0]
[7 0]
[7 0]
[7 0]
[7 0]
[7 0]
[7 0]
[7 0]
[7 0]
[7 0]
[7 0]
[7 0]
[7 0]
[7 0]
[7 0]
[7 0]
[7 0]
[7 0]
[7 0]
[7 0]
[7 0]
[7 0]
[7 0]
[7 0]
[7 0]
[7 0]
[7 0]
[7 0]
[7 0]
[7 0]
[7 0]
[7 0]
[7 0]
[7 0]
[7 0]
[7 0]
[7 0]
[7 0]
[7 0]
[7 0]
[7 0]
[7 0]
[7 0]
[7 0]
[7 0]
[7 0]
[7 0]
[7 0]
[7 0]
[7 0]
[7 0]
[7 0]
[7 0]
[7 0]
[7 0]
[7 0]
[7 0]
[7 0]
[7 0]
[7 0]
[7 0]
[7 0]
[7 0]
[7 0]
[7 0]
[7 0]
[7 0]
[7 0]
[7 0]
[7 0]
[7 0]
[7 0]
[7 0]
[7 0]
[7 0]
[7 0]
[7 0]
[7 0]
[7 0]
[7 0]
[7 0]
[7 0]
[7 0]
[7 0]
[7 0]
[7 0]
[7 0]
[7 0]
[7 0]
[7 0]
[7 0]
[7 0]
[7 0]
[7 0]
[7 0]
[7 0]
[7 0]
[7 0]
[7 0]
[7 0]
[7 0]
[7 0]
[7 0]
[7 0]
[7 0]
[7 0]
[7 0]
[7 0]
[7 0]
[7 0]
[7 0]
[7 0]
[7 0]
[7 0]
[7 0]
[7 0]
[7 0]
[7 0]
[7 0]
[7 0]
[7 0]
[7 0]
[7 0]
[7 0]
[7 0]
[7

END OF PAPER

19

6.

© WJEC CBAC Ltd.

.....

6

Examiner only